

PhD Degree

Doctoral School: LIFE, HEALTH, AGRONOMY, AND **ENVIRONMENTAL SCIENCES**

The situation of our doctors, and more specifically, their professional integration, was observed on December 1st 2017, one year after the date		;
of their defense, and on December 1st 2019, three years after their defense. This study was carried out using a questionnaire designed by	Number of respondents: 50	
the Ministry of Higher Education, Research and Innovation (MESRI), which oversees all French universities.		

Contents

- 1 Profile of respondents
- 2 Studies before PhD program
- 3 PhD program
- 4 Situation of PhD holders on December 1st 2019

1 - Profile of respondents

All PhD holders

Sex			Nationality		
	Ν	%		Ν	%
Female	38	60%	French	47	75%
Male	25	40%	Foreign	16	25%
Total	63	100%	Total	63	100%

Responding PhD holders

Sex

Female Male Total

Nationality

Ν	%	Ν	%
30	60%	French 41	82%
20	40%	Foreign 9	18%
50	100%	Total 50	100%

NOTE: The profile of respondents is similar to that of the PhD holders surveyed, with the exception of foreign doctors, who are underrepresented among the respondents.

Average = 30 years	Standard Deviation =		
	Ν	%	
Under 24 years	0	0%	
24 to 29 years	42	67%	
30 to 34 years	13	21%	
35 to 39 years	5	8%	
40 to 44 years	2	3%	
45 years and over	1	2%	

45 Total

Average = 29 years Standard Deviation = 3

Age

63

	Ν	%
Under 24 years	0	0%
24 to 29 years	38	76%
30 to 34 years	9	18%
35 to 39 years	3	6%
40 to 44 years	0	0%
45 years and over	0	0%
Total	50	100%

100%

Age

2 - Studies before PhD program

Last degree(s) awarded before PhD program

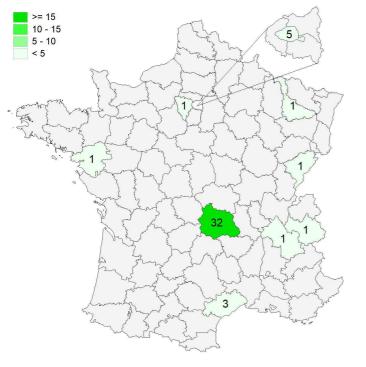
	N	
A Master's degree or equivalent	47	
An Engineering degree	6	12%
A Medical, Pharmacy or Veterinary degree	2	4%
A PhD degree other than the last one awarded	1	2%
Another degree giving the rank of Master	1	2%
A Validation of Professional Accomplishments (VAP)	0	0%
A degree in Management or Commerce	0	0%

Response rate: 100%

Location of last degree received

32% of doctors received their last degree from another institution than UCA.

Numbers



Geographical distribution

Auvergne-Rhône-Alpes	34	68%
lle-de-France	6	12%
Other department in mainland France	6	1 2 %
Abroad:	4	8%
Netherlands	1	
Portugal	1	
Serbia	1	
Turkey	1	

Response rate: 100%

Professional status before receiving PhD

- 13 of PhD holders were employed before the PhD program.
- At enrollment, **4** doctors had a job unrelated to their PhD project, and they all held on to the job.

PhD Specialization

	Female	Male	Total
Molecular and Cellular Biology	11	7	18
Environment, Population, and Ecology Biology	3	-	3
Biomolecules, Pharmacology, Therapeutics	3	1	4
Mathematics and Interactions	-	1	1
Mechanics of solids, materials, and surfaces	-	1	1
Physiology, Biology of Organisms, Populations, Interactions	3	1	4
Clinical Research, Technological Innovation, Public Health	1	2	3
Agronomic sciences	-	1	1
Life and Health Sciences	7	5	12
Physical Education and Sport Sciences	2	1	3
Total	30	20	50

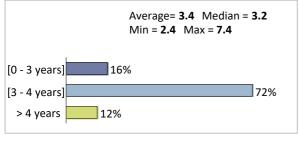
Response rate: 100%

Dual-Degree Thesis Program

The **3** doctors who were awarded a dual-degree were foreign nationals. They carried out their PhD program in collaboration with a research laboratory in their home country.

Duration of PhD program*





Response rate: 100%



Response rate: 96%

Sources of specific funding

	N		PhD funding contract types		
State funding	18	46%		iciaee eyj	
Regional government	10	26%		N	1
Private funding from French-based organization	5	13%	Doctoral	27	64%
CIFRE	5		Temporary job	13	31%
Foreign funding	2	5%	Scholarship	8	19%
French public research funding agencies	2	5%	Permanent job	1	2%
European Commission Funding	1	3%	Includes concurre		cts
Both private and public funding (excluding CIFRE)	1	3%	(e.g. temp. + scho	,	
Respo	nse rate: 78%			Re	esponse rate : 84%

*Deviation between the defense date and the registration date in number of years



	N	
Teaching or research in a public or private institution of higher education	19	38%
Working in public research	13	26%
Pursuing or progressing in job held before PhD	7	14%
Working in R&D at a company	6	12%
None	1	2%
Working in the public sector excluding research and higher education	1	2%
Creating a company	1	2%
Other	1	2%
Career change	1	2%
Working in a company excluding R&D	0	0%
	Response rate: 100%	

CNU Qualification (National Council of Universities)

Among the **8 doctors** who had applied for a CNU qualification, **5** of these doctors received the qualification.

	Female	Male	Total
Received CNU qualification	1	4	5
Applied, awaiting response	2	-	2
Did not receive CNU qualification	-	1	1
Did not apply	25	15	40
Total	28	20	48

Response rate:96%

Continuing studies

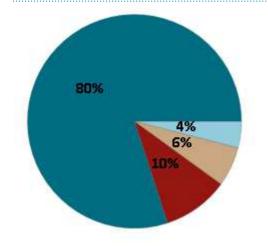
4 doctors enrolled in a program or a civil service exam after their PhD.

	Male	Female	Total
Bachelor, professional bachelor or equivalent	1	-	1
BTS, DUT, DEUST or equivalent	1	-	1
Other: professional certifications (IT, TOEIC, TOEFL, etc)	1	1	2
Total	3	1	4

Response rate: 100%



Situation of PhD holders on December 1st 2019



	Female	Male	Total
Employed	24	16	40
Employed after 1/12/2019	2	-	2
Job Seeker	3	2	5
Other	1	2	3
Total	30	20	50

80% of doctors from the class of 2018 were employed on December 1st 2019.

5 PhD holders had been seeking employment for the past 11 months on average.

They were seeking employment in the following fields:

Research and Development	5
Higher education and research	2
Innovation, research valorization and assistance	2
Education (excluding higher education and research)	1

They were seeking employment in the following locations:

Abroad	2
In their region or neighboring departments	2
Everywhere in France	1
Their department of residence	0

3 PhD holders were in another situation on December 1st 2019. One doctor was continuing his studies as part of a career change and the two other doctors did not give any further information.

KEY FIGURES

	Employed PhD holders							
			Contract type		Sec	tor	Other ke	y figures
Employment rate (1)	<i>Cadre</i> rate ⁽²⁾	Permanent ⁽³⁾	Post-doctoral contracts ⁽⁴⁾	Other contrats ⁽⁵⁾	Research ⁽⁶⁾	Not research ⁽⁷⁾	Median time spent before 1st job ⁽⁸⁾	Median gross salary ⁽⁸⁾
89%	93%	30%	47.5%	22.5%	60.6%	39.4%	1 month	€2,546

(1) Number of employed PhD holders/ (Number of employed PhD holders + Number of job seeking PhD holders)

(2) Cadres of the following categories: civil servant, administrative, IT, company head, accredited profession, higher education teachers and scientific professions, secondary and school teachers

(3) Number of PhD holders with a stable contract: permanent, civil servant, company head, accredited profession/Number of employed PhD holders

(4) Number of PhD holders with a post-doctoral contract/Number of employed PhD holders

(5) Number of employed PhD holders with another contract: temporary, interim, adjunct position, ATER/Number of employed PhD holders

(6) Number of employed PhD holders in a company working in research/Number of employed PhD holders

(7) Number of employed PhD holders in a company not working in research/Number of employed PhD holders

(8) Median=value separating the top 50% of respondents and the 50% bottom respondents



Doctors 2018 - Survey 2019-2020

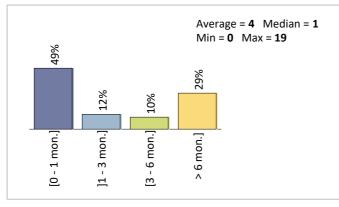
Employment held on December 1st 2019

Current employment contract type

	Female	Male	Total
Permanent	5	7	12
Temporary (excl. post-doctoral)	4	5	9
Post-doctoral contract	15	4	19
ATER position	-	-	0
Adjunct position	-	-	0
Other	-	-	0
Total	24	16	40

Response rate: 100%

Time spent before 1st job



Response rate: 100%

- 83% of PhD holders were still working at the first job obtained after their PhD defense.
- 97.5% of PhD holders worked full-time and 2.5% worked part-time.
- Temporary contracts varied between 6 and 54 months, with the median duration being 18 months.
- **30%** of PhD holders currently had a stable job.

Method of finding current job Professional network Employment agency 6 Personal network 5 Company website 4 Competitive exam 3 Social Media 3 Creation of a company 1

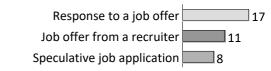
Response rate: 95%

Skills required for job

	N	1
Project management	25	76%
Staff management	23	70%
Budget management	19	58%
International work	14	42%

Response rate: 83%

Method of finding current job



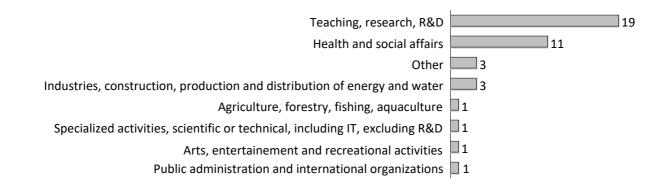
Response rate: 92%

Functions held at current job

	N			
Research and Development	19			58%
Health	10		30%	
Higher education and research	10		30%	
Steering or managing projects or teams, public policy	3	9%		
Research valorization and assistance, innovation	2	6%		
Consulting, analysis, expertise	2	6%		
Artistic creation	1	3%		
Mediation, communication and scientific journalism	0	0%		
Teaching (excluding higher education and research)	0	0%		
Design	00 roto: 92%			

Response rate: 83%

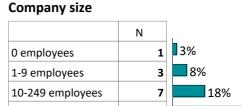




Response rate: 100%

Company categories

	Ν	%
Civil service	22	55%
Private company	16	40%
Your own	1	3%
Public company	1	3%
A non-profit association or organization	-	0%
Other	-	0%
International organization or non-EU organization	-	0%
Individual with an accredited or independent profession	-	0%
Total	40	100%



19

9

39

49%

23%

Response rate: 98%

250-4,999 employees

>5,000 employees

Total

Employment status

	Female	Male	Total
Higher education teacher, scientific profession	12	7	19
Secondary school teacher	-	-	0
School teacher, instructor, or equivalent	-	-	0
Category A civil servant	-	1	1
Company head, retailer, or equivalent	-	-	0
Engineer or company technical cadre	8	6	14
Administrative or commercial cadre	-	1	1
Accredited profession, legal and technical	-	-	0
Accredited profession, medical	-	1	1
Information, arts and entertainment profession	1	-	1
Intermediate profession, administrative and commercial	2	-	2
Salaried employee	1	-	1
Total	24	16	40

Response rate: 100%

Response rate: 100%

Salaries of PhD holders (excluding bonuses)

68% were satisfied with their salary.



	Female	Male 1	Total
Average	€2,513	€3,366	€2,978
Min	€1,922	€2,109	€1,922
Max	€3,444	€6,150	€6,150
Median	€2,417	€2,859	€2,546

The gross monthly salary of PhD holders (excluding bonuses) varied between €1,922 and €6,150. The median gross salary was €2,546*.

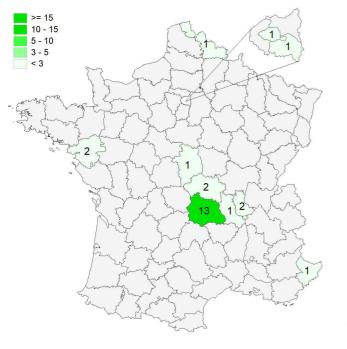
Salaries are calculated based on full-time employment. The salaries of PhD holders working abroad were not taken into account.

Bonuses

4 PhD holders specified the annual gross amount of the bonuses they received. These bonuses varied between €1,100 and €6,000, with the median amount being €3,000.

Location of employment

Numbers



Geographical distribution of jobs

Auvergne-Rhône-Alpes	18	45%
Ile-de-France	2	5%
Other departments in mainland France	5	13%
Overseas France	0	0%
Abroad:	15	38%

Geographical distribution of foreign jobs by country

Belgium	1	7%
Canada	3	20%
Denmark	1	7%
United States	6	40%
Israel	1	7%
Portugal	1	7%
Serbia	1	7%
Czech Republic	1	7%

Response rate 100%



		Female	Male	Total
<i>Cadre</i> job	Researcher	12	4	16
	Research Engineer	3	1	4
	Research and Development Engineer	2	0	2
	Hospital Engineer	1	1	2
	Associate Professor	0	2	2
	Hospital Practioner	0	2	2
	Painter (Artist)	1	0	1
	University Hospital Assistant	1	0	1
	Medical Biologist	0	1	1
	Chargé de mission	1	0	1
	Research Assistant	0	1	1
	Preclinical Project Manager	0	1	1
	Engineer	0	1	1
	Development Engineer	0	1	1
	Design Technician	0	1	1
Non <i>cadre</i> job	Research Assistant	1	0	1
	Development Engineer	1	0	1
	Chargé de mission	1	0	1
Total		24	16	40

Response rate: 100%

► Job Satisfaction

88% of doctors were satisfied with their job in general.

	Very satisfied	Satisfied	Dissatisfied	Very dissatisfied
General satisfaction with current professional situation	9	21	4	0
Satisfaction with prospective career development opportunities	9	15	9	1
Satisfaction with salary	7	16	9	2
Satisfaction with avenues opened by job	8	20	6	0
Satisfaction with appropriateness of job to PhD	14	14	3	3
General satisfaction with current professional situation	26%		62%	12%
Satisfaction with prospective career development opportunities	26%	44%		26%
Satisfaction with salary	21%	47%		26% 6%
Satisfaction with avenues opened by job	24%	5	9%	18%
Satisfaction with appropriateness of job to PhD	41%		41%	<mark>9% 9%</mark>

Response rate: 85%

76% of doctors declared that a PhD was required to perform their current job and **82%** of doctors were satisfied with the appropriateness of the job to the PhD.



GLOSSARY

ATER: Attaché Temporaire d'Enseignement et de Recherche (Temporary teaching and research assistant)

CNU: National Council of Universities to become an associate or full professor

CIFRE: Work placement agreement placing a PhD student in a company

Dual-Degree Thesis Program: A dual-degree thesis is a program to promote global engagement for PhD students and to develop scientific collaboration between foreign and French research teams.

Doctoral contract: The doctoral contract is the main type of funding granted to PhD students. The doctoral contract is open to all PhD students who have been enrolled for less than six months in their first year, with no age requirement.

Post-doctoral contract: A post-doctoral contract is a temporary work contract in the public and private research sphere, in France or abroad.

PhD degree: The PhD is the highest degree in higher education, training students for research by conducting research. In this respect, it is considered a professional research experience. It leads to the creation of new knowledge.

ED: Doctoral school

ED LSHS: Doctoral School of LITERATURE, HUMAN AND SOCIAL SCIENCES

ED SVSAE: Doctoral School of LIFE, HEALTH, AGRONOMY, AND ENVIRONMENTAL SCIENCES

ED SEJPG: Doctoral School of ECONOMIC, LAW, POLITICAL AND MANAGEMENT SCIENCES

ED SF: Doctoral School of FUNDAMENTAL SCIENCES

ED SPI: Doctoral School of ENGINEERING SCIENCES

MCU: Maitre de Conférence Universitaire (Associate Professor)